


Disassembly Reasons to R&











- FOR Access to perform a repair on the part (ex. fender)
- FOR Access to inspect for hidden damage (secondary or inertia)
- FOR Parts mirror matching so all damaged parts are in one common place
- FOR Access to install JIGS or fixtures
- FOR Access to remove welds
- FOR Access to control points and reference points for structural diagnosis measuring process
- FOR Access to anchor the vehicle for measuring and structural pulls
- Safety, such as removing any electrical components within 12 18 inches of the weld area, as well as any components that could be damaged by cutting, straightening, bending, drilling, heating, large jolts, or vibrating
- FOR Access to the batteries to disconnect terminal and provide battery support, when necessary
- FOR Access to restore corrosion protection
- FOR Cleaning and removal of prior molding and decal adhesive
- FOR Discovery of non-reusable and/or broken parts
- FOR External refinish purposes to include the removal of all plugs, grommets and clips
- FOR Internal refinish purposes to include the removal of all plugs, grommets, clips and brackets
- FOR Access to R&I other components to complete a repair or perform another R&I that may or may not be included (i.e. a wiper arm to remove the cowl cover)
- FOR Protection during the repair process to prevent further damage (i.e. to protect during welding, grinding, etc.)
- FOR Access to reset/reprogram electronics (i.e. radio to acquire a serial number or radio code)
- FOR Access to dress or clean the weld area after welds are completed

